# EM Scattering by a Lossy Dielectric-Coated Nihility Elliptic Cylinder

## A-K. Hamid

Department of Electrical and Computer Engineering University of Sharjah, Box 27272, Sharjah, UAE akhamid@sharjah.ac.ae

*Abstract*— The problem of electromagnetic wave scattering by a lossy dielectric coated nihility elliptic cylinder is analyzed by solving the analogous problem of scattering by two lossy dielectric layers elliptic cylinder using the method of separation of variables. The incident, scattered, and transmitted fields are expressed in terms of complex Mathieu functions. Numerical results are obtained for the scattered fields of lossy and lossless dielectric coated nihility circular and elliptic cylinders to show their effect on the backscattering widths.

*Index Terms*— Nihility, lossy dielectric, elliptic cylinder, Mathieu functions.

## **I. INTRODUCTION**

Analytical solution to the problem of a plane electromagnetic wave scattering by a lossless dielectric coated PEC elliptic cylinder has been investigated by many authors [1-2], and the solution was later extended to the nonconfocal dielectric case [3]. Axial slot antenna on a dielectric-coated elliptic cylinder was solved by [4]. Sebak obtained a solution to the problem of scattering from dielectric-coated impedance elliptic cylinder [5]. The scattering by mutilayered dielectric elliptic cylinders has been studied by many authors [6-12]. Recently, scattering by nihility circular cylinders and spheres were studied by many authors by letting the refractive index of the dielectric medium approach zero [13-16].

In this paper, the solution of the electromagnetic wave scattering by a lossy dielectric coated nihility elliptic is obtained by solving the problem of scattering by two lossy dielectric layered elliptic cylinders and letting the refractive index of the inner dielectric layer approach zero (relative permittivity and relative permeability of the inner cylinder are approximately null-valued, i.e., the electromagntic waves cannot propagate in that region). Nihility is unachievable, but it may be approximately simulated in some narrow frequency range [13]. The analysis and the software used for obtaining the numerical results have been validated by calculating the normalized backscattering widths for dielectric coated nihility elliptic cylinder of axial ratios approximately 1, and showing that these results are in full agreement with the same obtained for a lossless dielectric coated nihility circular cylinder analyzed using cylindrical wave functions.

# II. FORMULATION OF THE SCATTERING PROBLEM

Consider the case of a linearly polarized electromagnetic plane wave incident on a two lossy dielectric layered elliptic cylinder at an angle  $\phi_i$  with respect to the positive *x* axis, as shown in Fig. 1.

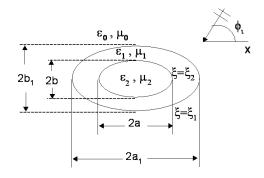


Fig. 1. Geometry of the scattering problem.

The outer dielectric layer has permittivity  $\varepsilon_1$  and permeability  $\mu_1$  while the inner layer has permittivity  $\varepsilon_2$  and permeability  $\mu_2$ . The semi-major and semi-minor axes for the inner dielectric

layer are a and b and for the outer dielectric layer are  $a_1$  and  $b_1$ .

It is convenient to define the x and y coordinates of the Cartesian coordinate system in terms of the u and v coordinates of an elliptical coordinate system also located at the centre of the cylinder in the form of  $x = F \cosh u \cos v$  and  $y = F \sinh u \sin v$ . A time dependence of  $e^{jwt}$  is assumed throughout the analysis, but suppressed for convenience.

The electric field component of the TM polarized plane wave of amplitude  $E_0$  is given by

$$E_z^i = E_0 e^{jk_0 \rho \cos(\varphi - \varphi_i)} \tag{1}$$

where  $k_0$  is the wave number in free space and  $j = \sqrt{-1}$ . The incident electric field may be expressed in terms of complex angular and radial Mathieu functions as follows

$$E_{z}^{i} = \sum_{m=0}^{\infty} A_{em} R_{em}^{(1)}(c_{0},\xi) S_{em}(c_{0},\eta) + \sum_{m=1}^{\infty} A_{om} R_{om}^{(1)}(c_{0},\xi) S_{om}(c_{0},\eta)$$
(2)

where,

$$A_{em}_{om} = E_0 j^m \frac{\sqrt{8\pi}}{N_{em}(c_0)} S_{em}(c_0, \cos\phi_i) \qquad (3)$$

$$N_{em}_{om}(c) = \int_{0}^{2\pi} [S_{em}(c,\eta)]^2 dv$$
 (4)

while  $c_0 = k_0 F$ , F is the semifocal length of the elliptical cross section,  $\xi = \cosh u$ ,  $\eta = \cos v$ ,  $S_{em}$  and  $S_{om}$  are the even and odd angular Mathieu functions of order m, respectively,  $R_{em}^{(1)}$  and  $R_{om}^{(1)}$  are the even and odd radial Mathieu functions of the first kind, and  $N_{em}$  and  $N_{om}$  are the even and odd normalized functions.

The scattered electric field outside the two dielectric layered elliptic cylinder ( $\xi > \xi_1$ ) may be expressed in terms of Mathieu functions as follows

$$E_{z}^{s} = \sum_{m=0}^{\infty} B_{em} R_{em}^{(4)}(c_{0},\xi) S_{em}(c_{0},\eta) + \sum_{m=1}^{\infty} B_{om} R_{om}^{(4)}(c_{0},\xi) S_{om}(c_{0},\eta)$$
(5)

where  $B_{em}$  and  $B_{om}$  are the unknown scattered field expansion coefficients,  $R_{em}^{(4)}$  and  $R_{om}^{(4)}$  are the even and odd Mathieu functions of the fourth kind. The transmitted electric field into the outer dielectric layer ( $\xi_2 < \xi < \xi_1$ ) may be written as

$$E_{z}^{I} = \sum_{m=0}^{\infty} \left[ C_{em} R_{em}^{(1)}(c_{1},\xi) + D_{em} R_{em}^{(2)}(c_{1},\xi) \right] S_{em}(c_{1},\eta) + \sum_{m=1}^{\infty} \left[ C_{om} R_{om}^{(1)}(c_{1},\xi) + D_{om} R_{om}^{(2)}(c_{1},\xi) \right] S_{om}(c_{1},\eta)$$
(6)

where  $c_1 = k_1 F$ ,  $k_1 = \omega \sqrt{\mu_1 \varepsilon_1}$ ,  $\varepsilon_1 = \varepsilon_1 - j \varepsilon_1^{"}$ ,  $C_{em}$ ,  $C_{om}$ ,  $D_{em}$ ,  $D_{em}$  are the unknown transmitted field expansion coefficients, and  $R_{em}^{(2)}$  and  $R_{om}^{(2)}$  are the radial Mathieu functions of the second type.

Similarly, the transmitted electric field into the inner dielectric layer ( $\xi < \xi_2$ ) may be written as

$$E_{z}^{II} = \sum_{m=0}^{\infty} F_{em} R_{em}^{(1)}(c_{2},\xi) S_{em}(c_{2},\eta) + \sum_{m=1}^{\infty} F_{om} R_{om}^{(1)}(c_{2},\xi) S_{om}(c_{2},\eta)$$
(7)

where  $c_2 = k_2 F$ ,  $k_2 = \omega \sqrt{\mu_2 \varepsilon_2}$ ,  $\varepsilon_2 = \varepsilon_2 - j \varepsilon_2^{"}$ , and  $F_{em}$ ,  $F_{om}$  are the unknown transmitted field expansion coefficients.

The magnetic field components inside and outside the elliptic cylinder can be obtained using Maxwell's equation, i.e.,

$$H_u = \frac{-j}{\omega\mu h} \frac{\partial E_z}{\partial v}$$
(8)

$$H_{\nu} = \frac{-j}{\omega\mu h} \frac{\partial E_z}{\partial u} \tag{9}$$

where  $h = F\sqrt{\cosh^2 u - \cos^2 v}$ . The unknown expansion coefficients in equation (5) can be obtained by imposing the boundary conditions at the various interfaces. Continuity of the tangential field components at  $\xi = \xi_1$  and  $\xi = \xi_2$  require that

$$E_{z}^{i} + E_{z}^{s} = E_{z}^{i} \qquad \qquad \xi = \xi_{1} \qquad (10)$$

$$H_{v}^{i} + H_{v}^{s} = H_{v}^{I} \qquad \qquad \xi = \xi_{1} \tag{11}$$

$$E_z^I = E_z^{II} \qquad \qquad \xi = \xi_2 \qquad (12)$$

$$H_{v}^{I} = H_{v}^{II} \qquad \qquad \xi = \xi_{2}.$$
 (13)

Substituting equations (2), (5)-(7), into equations (10)-(13) and applying the orthogonality property will lead to a system of equations which may be solved numerically for the unknown scattered field coefficients  $B_{em}$  and  $B_{om}$ .

The expressions for the incident, scattered and transmitted electromagnetic fields for TE case can be obtained using the duality principle of the TM case.

#### **III. NUMERICAL RESULTS**

The obtained numerical results are presented as normalized echo pattern widths for lossy dielectric coated nihility circular and elliptic cylinders of different sizes, axial ratios, incident angles and permittivities, for both TM and TE polarizations of the incident wave. To validate the analysis and the software used for calculating the results, we have computed the normalized echo pattern widths for  $(\varepsilon_1 = 9.8 - j \, 0.5)$ lossy and lossless  $(\varepsilon_1 = 9.8 - j 0.0)$  dielectric coated nihility elliptic cylinders of axial ratio 1.001,  $k_0 a = 1.05$ ,  $k_0 a_1 = 2.1$ ,  $\varepsilon_1 = 9.8 - j 0.0$ , and  $\varphi_i = 180^\circ$ . The numerical results have been shown in Fig. 2, and they are in full agreement for lossless case, verifying the accuracy of the analysis as well as the software used for obtaining the results [15].

Figure 3 shows the echo width pattern for a lossy dielectric coated nihility elliptic cylinder for both TM and TE cases with an incident angle of  $\varphi_i = 180^\circ$ . The numerical results are plotted for  $\varepsilon_1 = 4.0 - j \, 0.0$  and  $\varepsilon_1 = 4.0 - j \, 0.5$ . The electrical dimensions of the scatterer are  $k_o a = 2.50, k_o a_1 = 3.51,$  $k_{o}b = 1.25$ , and  $k_{a}b_{1} = 2.76$ . It can be seen that the TM nihility lossless case has higher echo width values in the backward directions compared to the TE case. The lossy TM and TE cases have lower values compared to the losseless case in the forward and

backscattering directions. Figure 4 shows a similar case with an incident  $\phi_i = 90^\circ$ .

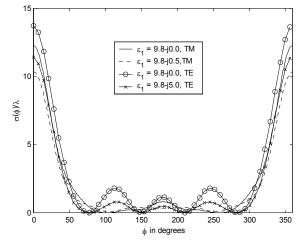


Fig. 2. Echo width pattern against the scattering angle  $\phi$  of a lossy dielectric coated nihility circular cylinder with  $k_o a = 1.05$ ,  $k_o a_1 = 2.1$  and  $\varphi_i = 180^\circ$ .

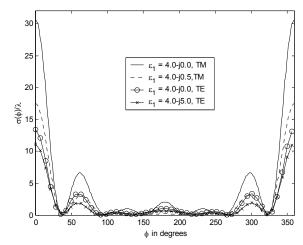


Fig. 3. Echo width pattern against the scattering angle  $\phi$  of a lossy dielectric coated nihility elliptic cylinder with  $k_o a = 2.50$ ,  $k_o a_1 = 3.51$ ,  $k_o b = 1.25$ , and  $k_o b_1 = 2.76$ , and  $\varphi_i = 180^\circ$ .

Figure 5 shows the backscattering echo width pattern against  $\varepsilon'_1$  of a lossy and lossless dielectric coated nihility elliptic cylinder. The electrical dimensions are  $k_o a = 1.25$ ,  $k_o a_1 = 2.18$ ,  $k_o b = 0.62$ , and  $k_o b_1 = 1.88$ , and the incident

angle is  $\phi_i = 0^\circ$ . It can be seen that the backscattering echo width for nihility coated lossless case is higher than the coated lossless PEC case for higher values of  $\varepsilon'_1$ , namely more than 8.

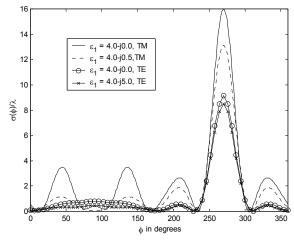


Fig. 4. Echo width pattern against the scattering angle  $\phi$  of a lossy dielectric coated nihility elliptic cylinder with  $k_o a = 2.50$ ,  $k_o a_1 = 3.51$ ,  $k_o b = 1.25$ , and  $k_o b_1 = 2.76$ , and  $\varphi_i = 90^{-10}$ .

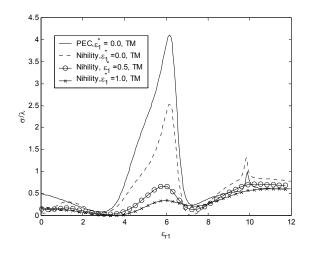


Fig. 5. Backscattering echo width pattern against  $\varepsilon_1$  of a lossy dielectric coated nihility elliptic cylinder with  $k_o a = 1.25$ ,  $k_o a_1 = 2.18$ ,  $k_o b = 0.62$ , and  $k_o b_1 = 1.88$ , and  $\phi_i = 0^o$ .

Figure 6 shows the backscattering echo width pattern against  $k_o a_1$  of a lossy and lossless dielectric coated nihility elliptic cylinder. The

electrical dimensions are  $k_o a = 0.6$ ,  $k_o a_1 = 2.18$ ,  $k_o b = 0.5$ , and  $k_o b_1$  changes simultaneously with  $k_o a_1$  for incident angle  $\phi_i = 0^\circ$ . It can be seen that the backscattering echo width for nihility coated lossless case is lower than the coated lossless PEC case for  $k_o a_1$  greater than 2.5.

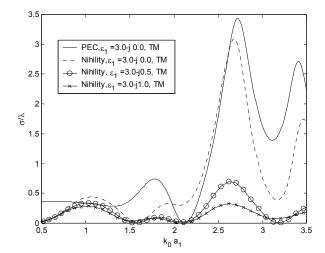


Fig. 6 Backscattering echo width pattern against  $k_o a_1$  of a lossy dielectric coated nihility elliptic cylinder with  $k_o a = 0.6$ ,  $k_o b = 0.5$  and  $\phi_i = 0^o$ .

# **IV. CONCLUSIONS**

Analytical solution of the electromagnetic wave scattering by lossy and lossless dielectric coated nihility circular and elliptic cylinders is obtained for TM and TE polarizations. The validity and accuracy of the obtained numerical results were verified against the case of lossless dielectric coated nihility circular cylinder using cylindrical wave functions and the agreement was excellent. Numerical results were presented as a function of the geometrical parameters of the cylinder and can be used to design scatterers with reduced or enhanced backscattering echo widths. Further, the solution is general where the special case of coated nihility circular cylinder may be obtained by letting the axial ratios approximately equal to 1.0 while the special case of coated nihility strip may be obtained by letting the thickness of the inner cylinder vanishes (letting the minor axis of the inner cylinder approaches zero). The nihility medium as well as different loss tangents considered in the numerical results showed a significant change in echo width patterns, i.e. reduced at some geometrical parameters while enhance at others. It is worth mentioning that nihility material may be released from metamaterial where the refractive index approaches zero, i.e., metamaerial is made of mixture of helices and resonant dipoles [17], and nihility could happen at frequencies higher than optical frequencies.

## ACKNOWLEDGMENT

The author wishes to acknowledge the support provided by the University of Sharjah, U.A.E.

### REFERENCES

- H. A. Ragheb and L. Shafai, "Electromagnetic scattering from a dieletric coated elliptic cylinder," *Can. J. Phys.*, vol. 66, pp. 1115-1122, 1988.
- [2] J. H. Richmond, "Scattering by a dielectric conducting elliptic cylinder with dielectric coating," *Radio Sci*, vol. 23, pp. 1061-1066, 1988.
- [3] H. A. Ragheb, L. Shafai, and M. Hamid, "Plane wave scattering by a conducting elliptic cylinder coated by a nonconfocal dielectric," *IEEE Trans. Antenna and Propag.*, vol. 39, pp. 218-223, 1991.
- [4] J. H. Richmond, "Axial slot antenna on dielectric coated elliptic cylinder," *IEEE Trans. Antenna and Propag.*, vol. 37, pp. 1235-1241, 1989.
- [5] A-R. Sebak, "Scattering from dielectric coated impedance elliptic cylinder," *IEEE Trans. On Antenna and Propag.*, vol. 48, pp. 1574-1580, 2000.
- [6] R. Holand and V. P. Cable, "Mathieu functions and their applications to scattering by a coated strip," *IEEE Trans. On Elect. Compt.*, vol. 34, no. 1, pp. 9-16, 1992.
- [7] S. Caorsi, M. Pastorino, and M. Raffetto, "Electromagnetic scattering by a multilayer elliptic cylinder under transverse-magnetic illumination: series solution in terms of Mathieu function," *IEEE Trans. On Antenna* and Propag., vol. 45, no. 6, pp. 926-935, 1997.
- [8] E. S. Caorsi, M. Pastorino, and M. Raffetto, "Electromagnetic scattering by weakly lossy multilayer elliptic cylinders," *IEEE Trans. On Antenna and Propag.*, vol. 46, no. 11, pp. 1750-1751, 1998.

- [9] A. Sebak, L. Shafai, and H. Ragheb, "Electromagnetic scattering by a two layered piecewise homogeneous confocal elliptic cylinder," *Radio Science*, vol. 26, pp. 111-119, 1991.
- [10] A-K. Hamid, "Multi-Dielectric Loaded Axially Slotted Antenna on Circular or Elliptic Cylinder," J. of Electromagnetic Waves and Applications, vol. 20, no. 9, pp. 1259-1271, 2006.
- [11] A-K. Hamid, "Scattering from a Semi-Elliptic Channel in a Ground Plane Loaded by a Lossy or Lossless Dielectric Elliptic Shell", *Applied Computational Electromagnetics Society Journal*, vol. 22, no. 3, pp. 414-419, 2007.
- [12] A-K. Hamid and M. I. Hussein, "Electromagnetic Scattering by a Lossy Dielectric Coated Elliptic Cylinder," *Canadian Journal of Physics*, vol. 81, no. 5, pp. 771-778, 2003.
- [13] A. Lakhtakia and J. B. Geddes, "Scattering by a nihility cylinder," AEÜ International Journal of Electronic and Communications (AEÜ), vol. 61, pp. 62-67, 2007.
- [14] A. Lakhtakia, "Scattering by a nihility sphere," *Microwave and Optical Technology Letters*, vol 48, pp. 895- 896, 2006.
- [15] S. Ahmed and Q. A. Naqvi, "Scattering of Electromagnetic Waves by a Coated Nihility Cylinder", *Journal of Infrared, Millimeter* and Terahertz Waves, vol. 30, no. 10, pp. 1044-1052, 2009.
- [16] S. Ahmed and Q. A. Naqvi, "Directive EM Radiation of a Line Source in the Presence of a Coated Nihility Cylinder", *Journal of Electromagnetic Waves and Applications*, vol. 23, no. 5-6, 2009, vol. 11, pp. 761-771, 2009.
- [17] S. Tretyakov, A. Sihvola, and L. Jyla, "Backward wave region and negative refraction in chiral composites", *Photonics and Nanostructures- Fundemantes and Applications*, vol. 3, pp. 107-115, 2005.



A-K. Hamid was born in Tulkarm, WestBank, on Sept. 9, 1963. He received the B.Sc. degree in Electrical Engineering from West Virginia Institute of Technology and University, West Virginia, U.S.A. in 1985. He received the M.Sc. and

Ph.D. degrees from the University of Manitoba, Winnipeg, Manitoba, Canada in 1988 and 1991, respectively, both in Electrical Engineering. From 1991-1993, he was with Quantic Laboratories Inc., Winnipeg, Manitoba, Canada, developing two and three dimensional electromagnetic field solvers using boundary integral method. From 1994-2000 he was with the faculty of electrical engineering at King Fahd University of Petroleum and Minerals, Dhahran, Saudi Arabia. Since Sept. 2000 he is with the electrical and computer engineering at the University of Sharjah, Sharjah, United Arab Emirates. His research interest includes EM wave scattering from two and three dimensional bodies, propagation waveguides along with discontinuities, FDTD simulation of cellular phones, and inverse scattering using neural networks.