# Hybrid MLFMA/MLACA for Analysis of Electromagnetic Scattering from Inhomogeneous High-Contrast Objects

# Y. L. Hu, Z. H. Fan, D. Z. Ding, and R. S. Chen

Department of Communication Engineering Nanjing University of Science and Technology, Nanjing, 210094, China eerschen@njust.edu.cn

Abstract - An efficient hybrid method is proposed to analyze the electromagnetic scattering from the comprising composite structures PEC and inhomogeneous high-contrast dielectric materials with the volume-surface integral equation (VSIE) approach, which uses the main framework of the multilevel fast multipole algorithm (MLFMA) but adopts the multilevel adaptive cross approximation algorithm (MLACA) and the equivalent dipole-moment (EDM) to deal with part of the "strong" interaction of MLFMA. Numerical results are presented to demonstrate the accuracy and efficiency of the proposed scheme.

*Index Terms* — Equivalent dipole-moment, multilevel adaptive cross approximation algorithm, multilevel fast multipole algorithm, volume-surface integral equation.

### **I. INTRODUCTION**

A lot of attentions have been paid for the analysis of electromagnetic scattering from the composite structures comprising PEC and inhomogeneous highcontrast dielectric materials for its wide range of applications, such as PEC targets coated with multilevel dielectric radar absorbing materials, the near space hypersonic vehicle coated with inhomogeneous plasma and so on. Some numerical methods can be used to deal with inhomogeneous composite objects, such as PMCHWT [1-2], Müller [3], JMCFIE [4-5], etc.; but they are effective only for the piecewise inhomogeneous dielectric and the efficiency will be decreased with the number of the subdomains increasing.

VSIE [6-7] can handle composite structures with arbitrarily inhomogeneous dielectric materials conveniently. However the number of unknowns N is large for an electrically large size problem, which brings the difficulty for solving matrix equation due to the computational complexity,  $O(N^2)$  for iterative solver and  $O(N^3)$  for direct solver.

MLFMA [8-14] is a widely used fast algorithm and

it can be used to reduce the computational complexity both for memory and CPU time. However the computational resources of the "strong" interactions are still large for the composite objects comprising highcontrast dielectric since the finest level size should be larger than 0.2  $\lambda_0$ , where  $\lambda_0$  is the free space wavelength. MLACA [15-18] is another popular fast technique to analyze the electromagnetic problems. Compared with MLFMA, MLACA is purely algebraic and not limited by the forms of Green's function.

Although MLFMA and MLACA can be applied to accelerate the solving progress, the process of matrix filling is still time-consuming, especially for the dielectric part with high-contrast. EDM [19-21] is an arising method which can accelerate the computation of impedance matrix. In this paper, MLACA and EDM are used to speed up the computation for the "strong" interactions, and the threshold values for different parts of VSIE matrix are analyzed. Several numerical tests are given to validate the efficiency to analyze the electromagnetic scattering from the composite structures comprising PEC and inhomogeneous highcontrast dielectric materials.

It is well known that MLFMA, MLACA, EDM and some kinds of their combinations have been used in scattering analysis for several years, while they are first used together on VSIE. The hybrid scheme is a very useful and efficient method for the analysis of electromagnetic scattering from these composite objects. We find a special application area to make the three algorithms play better roles. In our proposed hybrid method, the respective advantages of three fast algorithms are played to remedy above problems tactfully. These advantages are verified in numerical results accordingly.

This paper is organized as follows. The theory and formulations of VSIE are demonstrated in part A of Section II, and the introductions of hybrid fast algorithms are mentioned in part B. Numerical results are shown and analyzed in Section III, and the conclusions are included in Section IV.

## **II. THEROY AND FORMULATIONS**

A. Volume-surface electric field integral equations Consider an arbitrarily shaped composite structure

illuminated by a plane wave  $\mathbf{E}^{inc}$  in free space, the geometry of composite structures is shown in Fig. 1.

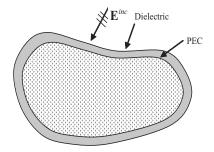


Fig. 1. Geometry of composite structure.

The PEC part of the composite structures is denoted by S, and the dielectric part is denoted by V. Where the relative permeability is all 1 and the permittivity  $\varepsilon(\mathbf{r})$  is a position function in the space. Based on the boundary conditions of the total electric field, VSIE can be written as the following formats:

$$\mathbf{E}^{inc}(\mathbf{r}) = \mathbf{D}(\mathbf{r}) / \varepsilon(\mathbf{r}) + j\omega \mathbf{A}_{V}(\mathbf{r}) + \nabla \Phi_{V}(\mathbf{r}) + j\omega \mathbf{A}_{S}(\mathbf{r}) + \nabla \Phi_{S}(\mathbf{r}) \quad \mathbf{r} \in V,$$
(1)

$$\mathbf{E}_{tan}^{inc}(\mathbf{r}) = [j\omega\mathbf{A}_{V}(\mathbf{r}) + \nabla\Phi_{V}(\mathbf{r}) + j\omega\mathbf{A}_{S}(\mathbf{r}) + \nabla\Phi_{S}(\mathbf{r})]_{tan} \quad \mathbf{r} \in S.$$
<sup>(2)</sup>

In equations (1) and (2),  $\mathbf{E}^{inc}$  is the incident electric field, "tan" represents the tangential component,  $\mathbf{D}(\mathbf{r})$  is the electric flux density.  $\mathbf{A}_{\nu}(\mathbf{r})$ ,  $\Phi_{\nu}(\mathbf{r})$ ,  $\mathbf{A}_{s}(\mathbf{r})$  and  $\Phi_{s}(\mathbf{r})$  are the vector magnetic potentials and scalar electric potentials produced by the volume and surface currents, respectively. The electric flux densities  $\mathbf{D}(\mathbf{r})$  are represented by the SWG [22] basis functions. At the same time, the surface currents  $\mathbf{J}_{s}(\mathbf{r})$ are represented by the RWG [23] basis functions. After the Galerkin's test, equations (1) and (2) can be converted to the following matrix equations:

$$\begin{bmatrix} \mathbf{Z}^{DD} & \mathbf{Z}^{DM} \\ \mathbf{Z}^{MD} & \mathbf{Z}^{MM} \end{bmatrix} \begin{bmatrix} \mathbf{I}^{D} \\ \mathbf{I}^{M} \end{bmatrix} = \begin{bmatrix} \mathbf{V}^{D} \\ \mathbf{V}^{M} \end{bmatrix}.$$
 (3)

The four parts of impedance matrix  $\mathbf{Z}^{DD}$ ,  $\mathbf{Z}^{DM}$ ,  $\mathbf{Z}^{MD}$  and  $\mathbf{Z}^{MM}$  are represent volume basis test volume integral equation, volume basis test surface integral equation and surface basis test surface integral equation, respectively.

#### B. Hybrid fast algorithm applied for VSIE

In order to reduce the filling time of MoM, EDM is

introduced for impedance matrix generation. Using EDM method, the scattered filed produced by the surface and volume currents can be relapced by the approximation of the radiated field produced by a very small diopole with equivalent moment. The interaction between the source and testing basis functions can be computed directly without double integrals when their distance is larger than the threshold value. In this paper, the threshold value in  $\mathbf{Z}^{DD}$  part for dielectric is assigned as 0.15  $\lambda_D$  and 0.15  $\lambda_0$  for the other parts, where  $\lambda_D$  is the wavelength in dielectric.

Although the time of impedance matrix evaluating is reduced, the memory consumption and time of matrix-vector product (MVP) are unchanged. MLFMA can be utilized to accelerate electromagnetic scattering calculation, which is based on the addition theorem for the scalar Green's function. In the frame of MLFMA, the near and far interaction parts are constituted for the MVP, the near parts are still the same with MoM/EDM approach, the far parts are accelerated by MLFMA and not computed explicitly.

Though MLFMA is an efficient method for solving the 3D electrically large problems, the phenomenon of "low frequency breakdown" should be attentioned when the finest box size of MLFMA is less than 0.2  $\lambda_0$ . For the high-contrast dielectric materials, the consumptions of "near" region interactions in the frame of MLFMA are still unacceptable due to the relatively fine discretization. Therefore, MLACA is used in the "near" region to remedy the shortages mentioned above. The same octal-tree structure is employed in MLACA as in MLFMA, and the finest box size can be assigned as  $0.15 \lambda_{D}$ , which is smaller than that used in MLFMA. Therefore the pressure of the "strong" interaction portion in MLFMA can be reduced by MLACA. During the procedure of MLACA, the impedance matrix can be split into two classes sub-matrix blocks. The blocks in the first class are the diagonal blocks built by the self-group or two adjacent groups interactions, which are calculated by MoM/EDM approach. The blocks in the second class represent the interactions of well-separated groups, which are numerically rank-deficient, and they can efficiently be compressed with MLACA. Therefore the second class blocks can be written as  $[\mathbf{Z}_{m \times n}] \approx [\mathbf{U}_{m \times r}] \times [\mathbf{V}_{n \times r}]^{H}$  to approximate the interactions of two well-separated groups in MLACA, where r is its rank, m and nrepresent the number of the basis functions in the observation and source boxes, respectively. With moderately grouping in the scheme, r is often much smaller than m and n. The singular value decomposition (SVD) algorithm can be used to further remove the redundancies in the matrices generated by MLACA.

In this paper, the hybrid MLFMA/MLACA algorithm is proposed to analyze the electromagnetic scattering from composite structures comprising PEC and inhomogeneous high-contrast dielectric materials. The impedance matrix can be written as:

$$[\mathbf{Z}] = [\mathbf{Z}_0] + [\mathbf{Z}_1] + [\mathbf{Z}_2].$$
(4)

 $[\mathbf{Z}_0]$  is the "near" part computed by MoM/EDM,  $[\mathbf{Z}_1]$  is the "middle" part compressed by MLACA, and  $[\mathbf{Z}_2]$  is the "far" part accelerated by MLFMA. In order to demonstrate our proposed scheme clearly, the impedance matrix can be described by the figure format as shown in Fig. 2.

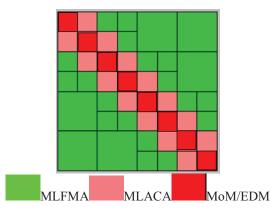


Fig. 2. The distribution of sub-matrix blocks.

#### **III. NUMRICAL RESULTS**

In this section, four numerical examples are presented to show the accuracy and efficiency of this scheme. The first and last three examples are performed on the server with same 2.67 GHz CPU, different RAM of 512 GB and 48 GB, respectively. The tolerance of MLACA in these examples is chosen as 5e-3. The multi-frontal sparse direct solver Mumps [24] is used as a preconditioner to accelerate the convergence.

Firstly, the electromagnetic scattering from a series of coated spheres are computed to test the accuracy of the proposed method and the ability to analyze the object with the increasing unknowns. The radius of PEC sphere is 0.8 m, and the thickness of coated layer is 0.1 m. The relative permittivity of dielectric layer is 4. It is illuminated by the vertical polarization plane wave traveling along Z direction at four kinds of incident frequencies 150 MHz, 300 MHz, 600 MHz and 1.2 GHz. The unknown numbers are 16768, 115616, 850816 and 6510080 for the different cases, respectively. 40 cores are used for the parallel computation. The curves of the bistatic RCS for different cases are shown in Fig. 3. It is observed that there are good agreements between the proposed method and Mie series results. The requirements of memory and CPU time are shown in Table 1.

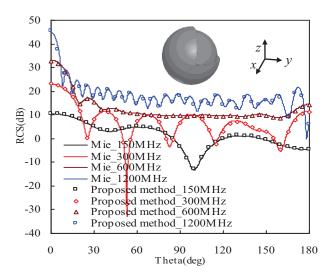


Fig. 3. The bistatic RCS of coated sphere with different frequencies (phi=0).

Table 1: Requirements of memory and CPU time

ruble 1. Requirements of memory und er e time				
Frequency (MHz)	150	300	600	1200
Memory (GB)	0.28	3.9	47.9	459.6
CPU time (s)	82	1292	7998	45989

Next, in order to demonstrate the effect of the proposed method with different relative permittivities, three PEC cylinders with different coating materials are considered. Here, all of the coated PEC cylinder have same dimensions with the height 1.6 m and radius 0.1 m, the thickness of coating material is 0.07 m. They are illuminated by a vertical polarization plane wave traveling along Z direction at the frequency of 0.3GHz. The relative permittivity of them are  $\varepsilon_r = 2, 4, 16$ , and the unknowns are 5787, 12726, 96404 for the three cases, respectively. Here, the choices of EDM threshold value are discussed in detail according to the results of second model. The parameters of MLFMA and MLACA are unchanged. The value of relative root mean square (RRMS) error is defined  $\sqrt{(1/n)\sum_{i=1}^{n}|a_i-b_i|^2/|b_i|^2}$ , where  $a_i$  and  $b_i$  are the values of bistatic RCS for the test results and VSIE method with only MLFAM and MLACA, n denotes

method with only MLFAM and MLACA, *n* denotes the number of observation. Now, except for  $\mathbf{Z}^{DD}$  part, the calculations of impedance matrix for the other three parts are accelerated by EDM with different threshold values. Then only the calculation of  $\mathbf{Z}^{DD}$  part is combined with EDM, the curves of RRMS error are shown in Fig. 4. From the curves, it can be found that the RRMS error is acceptable when the threshold value in  $\mathbf{Z}^{DD}$  part is assigned as  $0.15 \lambda_D$  and  $0.15 \lambda_0$  for the other parts. The curves of the bistatic RCS for three different relative permittivities are shown in Fig. 5. It is observed that there are good agreements between them when compared with FEKO results (based on MoM/MLFMA with surface equivalence principle). As listed in Table 2, their memory requirement and CPU time are compared to show the efficiency of the proposed method, when 8 cores are used for the parallel computation. It can be found that memory requirement of "strong" interaction portion and CPU time can be reduced as high as 75% and 88% for the proposed method.

In the third example, the effect comparisons of proposed hybrid method with dielectric materials and PEC are demonstrated. A X33 scale model is considered, which is shown as Fig. 6. It is illuminated by a vertical polarization plane wave traveling along -X direction at the frequency of 0.3 GHz. The PEC and high-contrast carbon fiber medium are considered to use as the fuselage material, respectively. Their unknowns are 12948, 235940, respectively. The thickness of carbon fiber is 0.01 m, the relative permittivity is 40 and the conductivity is 1e-3. The curves of the bistatic RCS are shown in Fig. 7 for both MLFMA+MLACA+EDM and MLFMA. It can be found the accuracy of the hybrid method is acceptable when compared with MLFMA. As listed in Table 3, their memory requirement and CPU time are compared to show the efficiency of the proposed method, when 40 cores are used for the parallel computation. For the high-contrast material, there are bigger advantages for memory requirement of "strong" interaction portion and CPU time than PEC material.

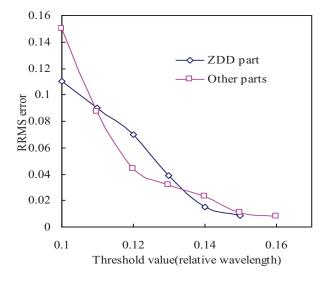


Fig. 4. The analysis of EDM threshold values with different relative wavelengths ( $\lambda_D$  for  $\mathbf{Z}^{DD}$  part,  $\lambda_0$  for the other parts).

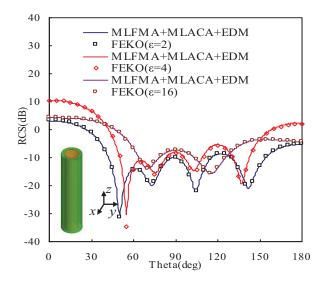


Fig. 5. The bistatic RCS of coated cylinder with different cases (phi=0).

	MLFMA			MLFMA+MLACA		
Relative permittivity	2	4	16	2	4	16
Number of levels		2		2+1	2+2	2+3
CPU time for each MVP (s)	1.8	5.9	109	0.7	1.5	9
Total time (s) (MoM)	45	539	17984	28	121	2436
Total time (s) (MoM/EDM)	41	505	15237	25	96	2208
Near part cost (MB)	116	545	13239	80	211	3245
Memory saving ratio (%)			31	61	75	
Time saving ratio (%)			44	82	88	

Table 2: Comparison of the cost and performance

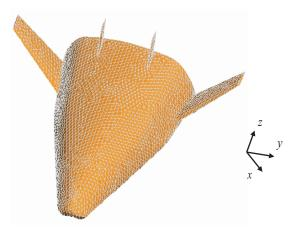


Fig. 6. The geometry of the X33.

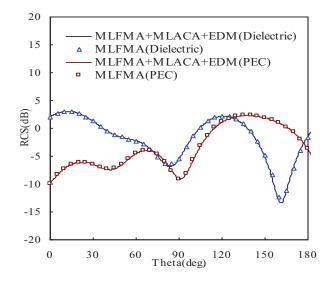


Fig. 7. The bistatic RCS of different materials (phi=0).

	MLFM	[A	MLFMA+MLACA		
Material	Dielectric	PEC	Dielectric	PEC	
Number of levels	2	2	2+3	2+1	
CPU time for each MVP (s)	102	0.7	12.1	0.61	
Total time (s) (MoM)	11457	37.5	5275	78.5	
Total time (s) (MoM/EDM)	9897	29.6	4519	70.9	
Near part cost (GB)	26.8	0.27	4.9	0.19	
Memory saving ratio (%)			82%	29%	
Time saving ratio (%)			61%		

Table 3: Comparison of the cost and performance

In order to demonstrate the advantage of VSIE to analyze the inhomogeneous composite object, an inhomogeneous composite body of revolution is considered as the last example, which is illuminated by a vertical polarization plane wave traveling along -Xdirection at the frequency of 2 GHz and the unknown is 221621. Its relative permittivity in XoY plane is shown in Fig. 8. The curves of the bistatic RCS are shown in Fig. 9 for MLACA+MLFMA+EDM and the MLFMA. It can be found that there is a good agreement between them when compared with the MLFMA. As listed in Table 4, their memory requirement and CPU time are compared to show the efficiency of the proposed method, when 40 cores are used for the parallel computation. It can be found that memory requirement of "strong" interaction portion and CPU time can be reduced 59% and 57% for the proposed method.

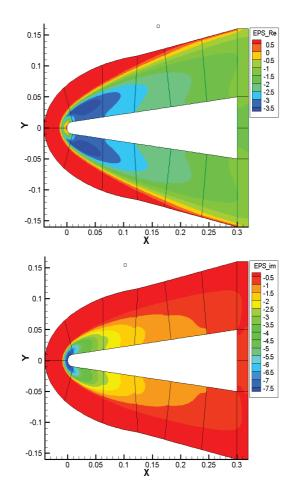


Fig. 8. The distribution of relative permittivity (real and imagine part).

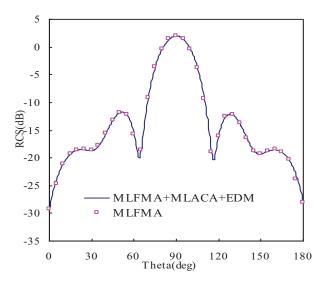


Fig. 9. The bistatic RCS of the inhomogeneous composite body (phi=0).

	MLFMA	MLFMA+MLACA
Number of levels	2	2+2
CPU time for each MVP (s)	27.3	9.9
Total time (s) (MoM)	3115	1578
Total time (s) (MoM/EDM)	2691	1325
Near part cost (GB)	31.6	12.9
Memory saving ratio (%)		59%
Time saving ratio (%)		57%

Table 4: Comparison of the cost and performance

#### **IV. CONCLUSION**

In this paper, the combination of MLACA and EDM is introduced to further accelerate MLFMA in the VSIE to efficiently analyze the electromagnetic scattering from composite structures comprising PEC and inhomogeneous high-contrast dielectric materials. Its memory requirements of "strong" interaction portion and CPU time have been reduced effectively when compared with MLFMA.

### REFERENCES

- P. L. Huddleston, L. N. Medgyesi-Mitschang, and J. M. Putnam, "Combined field integral equation formulation for scattering by dielectrically coated conducting bodies," *IEEE Trans. Antennas Propag.*, vol. 34, no. 4, pp. 510-520, Apr. 1986.
- [2] K. C. Donepudi, J.-M. Jin, and W. C. Chew, "A higher order multilevel fast multipole algorithm for scattering from mixed conducting/dielectric bodies," *IEEE Trans. Antennas Propag.*, vol. 51, no. 10, pp. 2814-2821,Oct. 2003.
- [3] P. Yla-Oijala and M. Taskinen, "Well-conditioned Muller formulation for electromagnetic scattering by dielectric objects," *IEEE Trans. Antennas Propag.*, vol. 53, no. 10, pp. 3316-3323, 2005.
- [4] P. Yla-Oijala and M. Taskinen, "Application of combined field integral equation for electromagnetic scattering by dielectric and composite objects," *IEEE Trans. Antennas Propag.*, vol. 53, no. 3, pp. 1168-1173, 2005.
- [5] P. Ylä-Oijala, M. Taskinen, and J. Sarvas, "Multilayered media Green's functions for MPIE with general electric and magnetic sources by the Hertz potential approach," *Progress In Electromagnetics Research*, vol. 33, pp. 141-165, 2001.
- [6] C. C. Lu and W. C. Chew, "A coupled surfacevolume integral equation approach for the calculation of electromagnetic scattering from composite metallic and material targets," *IEEE Transactions on Antennas Propagation*, vol. 48, no. 12, pp. 1866-1868, Dec. 2000.

- [7] C. Luo and C.-C. Lu, "Electromagnetic scattering computation using a hybrid surface and volume integral equation formulation," *Applied Computational Electromagnetics Society (ACES) Journal*, vol. 22, no. 3, pp. 340-349, 2007.
- [8] R. Coifman, V. Rokhlin, and S. Wandzura, "The fast multipole method for the wave equation: a pedestrian prescription," *IEEE Magazine on Antennas and Propagation*, vol. 35, no. 3, pp. 7-12, 1993.
- [9] J. M. Song and W. C. Chew, "Fast multipole method solution using parametric geometry," *Microwave and Optical Technology Letter S*, vol. 7, no. 16, pp. 760-765, 1994.
- [10] H. Fangjing, N. Zaiping, and H. Jun, "An efficient parallel multilevel fast multipole algorithm for large-scale scattering problems," *Applied Computational Electromagnetics Society (ACES) Journal*, vol. 25, no. 4, pp. 381-387, 2010.
- [11] J. M. Song, C.-C. Lu, and W. C. Chew, "Multilevel fast multipole algorithm for electromagnetic scattering by large complex objects," *IEEE Transactions on Antennas Propagation*, vol. 45, no. 10, pp. 1488-1493, 1997.
- [12] M. Chen, R. Chen, Z. Fan, and D. Ding, "Accelerating the multilevel fast multipole method with parallel preconditioner for largescale scattering problems," *Applied Computational Electromagnetics Society (ACES) Journal*, vol. 26, no. 10, pp. 815-822, 2011.
- [13] B. Dembart and E. Yip, "The accuracy of fast multipole methods for Maxwell's equations," *IEEE Comput. Sci. Eng.*, vol. 5, no. 3, pp. 48-56, 1998.
- [14] D. Ding, S. Tao, and R. Chen, "Fast analysis of finite and curved frequency- selective surfaces using the VSIE with MLFMA," *International Journal of Numerical Modelling: Electronic Networks, Devices and Fields*, vol. 24, no. 5, pp. 425-436, 2011.
- [15] M. Bebendorf, "Approximation of boundary element matrices," *Numerische Mathematik*, vol. 86, no. 4, pp. 565-589, 2000.
- [16] K. Zhao, M. N. Vouvakis, and J. F. Lee, "The adaptive cross approximation algorithm for accelerated method of moments computations of EMC problems," *IEEE Transactions on Electromagnetic Compatibility*, vol. 47, no. 4, pp. 763-773, 2005.
- [17] J. M. Tamayo, A. Heldring, and J. M. Rius, "Multilevel adaptive cross approximation (MLACA)," *IEEE Transactions on Antennas Propagation*, vol. 59, no. 12, pp. 4600-4608, Feb. 2011.
- [18] Z. N. Jiang, R. S. Chen, Z. H. Fan, Y. Y. An, M. M. Zhu, and K. W. Leung, "Modified adaptive

cross approximation algorithm for analysis of electromagnetic problems," *Applied Computational Electromagnetics Society (ACES) Journal*, vol. 26, no. 2, pp. 160-169, 2011.

- [19] J. Yuan, Z. Niu, Z. Li, and C. Gu, "Electromagnetic scattering by arbitrarily shaped PEC targets coated with anisotropic media using equivalent dipole-moment method," *Journal of Infrared Millimeter, and Terahertz Waves*, vol. 31, no. 6, pp. 744-752, 2010.
- [20] J. Yuan and K. Su, "Electromagnetic radiation from arbitrarily shaped microstrip antenna using the equivalent dipole-moment method," *International Journal of Antennas and Propagation*, vol. 2012, Article ID 181235, 2012.
- [21] X. Chen, C. Gu, J. Ding, X. Deng, Z. Niu, and Z. Li, "An equivalent dipole-moment method based multilevel fast multipole algorithm for dielectric objects," *Applied Computational Electromagnetics Society (ACES) Journal*, vol. 27, no. 5, pp. 408-412, 2012.
- [22] S. M. Rao and D. R. Wilton, "Transient scattering by conducting surfaces of arbitrary shape," *IEEE Transactions on Antennas Propagation*, vol. 39, no. 1, pp. 56-61, Jan. 1991.
- [23] S. M. Rao and T. K. Sarkar, "Numerical solution of time domain integral equations for arbitrarily shaped conductor/dielectric composite bodies," *IEEE Trans. Antennas Propag.*, vol. 50, no. 12, pp. 1831-1837, 2002.
- [24] P. R. Amestoy, I. S. Duff, J. Koster, and J.-Y. L'Excellent, "A fully asynchronous multifrontal solver using distributed dynamic scheduling," *SIAM Journal on Matrix Analysis and Applications*, vol. 23, pp. 15-41, 2001.



Yanlong Hu received the B.Sc. degree in Information and Computing Sciences from Nanjing University of Information Science & Technology, Nanjing, China, in 2011.

He is currently working towards the Ph.D. degree in

Electromagnetic Fields and Microwave Technology at the School of Electrical Engineering and Optical Technique, Nanjing University of Science and Technology. His current research interests include computational electromagnetics, antennas, electromagnetic scattering and propagation.



**Zhenhong Fan** was born in Jiangsu, China, in 1978. He received the M.Sc. and Ph.D. degrees in Electromagnetic Field and Microwave Technique from Nanjing University of Science and Technology (NJUST), Nanjing, China, in 2003 and 2007,

respectively.

During 2006, he was with the Center of wireless Communication in the City University of Hong Kong, Kowloon, as a Research Assistant. He is currently an Associate Professor with the Electronic Engineering of NJUST. He is the author or co-author of over 20 technical papers. His current research interests include computational electromagnetics, electromagnetic scattering and radiation.



Dazhi Ding was born in Jiangsu, China, in 1979. He received the Ph.D. degrees B.S. and in Electromagnetic Field and Microwave Technique from Nanjing University of Science and Technology (NUST), Naniing. China, 2002 in and 2007.

respectively.

During 2005, he was with the Center of Wireless Communication in the City University of Hong Kong, Kowloon, as a Research Assistant. He is currently an Associate Professor with the Electronic Engineering of NJUST. He is the author or co-author of over 30 technical papers. His current research interests include computational electromagnetics, electromagnetic scattering, and radiation.



**Rushan Chen** (M'01) was born in Jiangsu, China. He received the B.Sc. and M.Sc. degrees from the Department of Radio Engineering, Southeast University, China, in 1987 and 1990, respectively, and the Ph.D. degree from the Department of Electronic niversity of Hong Kong in 2001

Engineering, City University of Hong Kong, in 2001.

He joined the Department of Electrical Engineering, Nanjing University of Science and Technology (NJUST), China, where he became a Teaching Assistant in 1990 and a Lecturer in 1992. Since September 1996, he has been a Visiting Scholar with the Department of Electronic Engineering, City University of Hong Kong, first as Research Associate, then as a Senior Research Associate in July 1997, a Research Fellow in April 1998, and a Senior Research Fellow in 1999. From June to September 1999, he was also a Visiting Scholar at Montreal University, Canada. In September 1999, he was promoted to Full Professor and Associate Director of the Microwave and Communication Research Center in NJUST, and in 2007, he was appointed Head of the Department of Communication Engineering, NJUST. He was appointed as the Dean in the School of Communication and Information Engineering, Nanjing Post and Communications University in 2009. And in 2011, he was appointed as Vice Dean of the School of Electrical Engineering and Optical Technique, Nanjing University of Science and Technology. His research interests mainly include microwave/millimeter-wave systems, measurements, antenna, RF-integrated circuits, and computational electromagnetics. He has authored or co-authored more than 200 papers, including over 140 papers in international journals.

Chen received the 1992 Third-Class Science and Technology Advance Prize given by the National Military Industry Department of China, the 1993 Third-Class Science and Technology Advance Prize given by the National Education Committee of China, the 1996 Second-Class Science and Technology Advance Prize given by the National Education Committee of China, and the 1999 First-Class Science and Technology Advance Prize given by Jiangsu Province, as well as the 2001 Second-Class Science and Technology Advance Prize. He is the recipient of the Foundation for China Distinguished Young Investigators presented by the National Science Foundation (NSF) of China in 2003. In 2008, he became a Chang-Jiang Professor under the Cheung Kong Scholar Program awarded by the Ministry of Education, China. Besides, he was selected as a Member of Electronic Science and Technology Group by Academic Degree Commission of the State Council in 2009. Chen is a Senior Member of the Chinese Institute of Electronics (CIE), Vice-Presidents of Microwave Society of CIE and IEEE MTT/APS/EMC Nanjing Chapter. He serves as the Reviewer for many technical journals such as IEEE Trans. on AP and MTT, Chinese Physics etc., and now serves as an Associate Editor for the International Journal of Electronics.